



Student Booklet 2024



"Today is your day. Your mountain is waiting so get on your way"

Dr Seuss

'Every Student Matters, Every Moment Counts'













Tutor Group _____

My tutor is _____

My tutor room is _____

New Beginnings

"Isn't it nice to think that tomorrow is a new day with no mistakes in it yet?" — L.M. Montgomery

Contents

WELCOME TO WILDERN SCHOOL

Welcome to Wildern	2
What to do if you are worried	3
Finding your way around	4
Your first day in September	5
What to bring on your first day	6

CARE

Tutor groups	8
Student Services	8
Communication between Home and School	9

QUALITY

Uniform	11-13
Prohibited items	13
A Wildern student	14
Behaviour for Learning (including our rewards and sanctions)	15-16
The school day	17
The school timetable	18
Self-Study	19

OPPORTUNITIES

Wildern House Championship	21
Student Leadership	22
Wildern Colours	23
The Learning Resource Centre (LRC)	24
After school club, trips and enrichment	25
People you will see at Wildern	26-27

Welcome to Wildern School

We are really looking forward to welcoming you to Wildern in September. You must be very excited – and a little bit nervous. The transition from primary to secondary school is a new challenge and we will support you every step of the way.

This booklet is designed to help you, and provide answers to some of the questions you may have. Please take time to read it together with your parents and keep it for future reference.

Every individual is important to us at Wildern, and we hope that you will regard it as an honour and a privilege to attend our school.

We trust that your years at Wildern will be happy and successful in every respect.

Welcome from Mrs Oakley - Headteacher

Welcome to your new school. I really hope that you enjoy your day with us today. We have lots of exciting activities for you to do; all of which we hope will support you to make new friends, look around the school site and get your bearings and also meet some of our very friendly Wildern staff.

This is the start of your next five years at school. I hope that today is the start of something very special. Our school slogan 'Every student matters, every moment counts' starts from now; whatever has happened before, the next five years are ahead of you - this is a new beginning and a fresh start! Enjoy every second!

Welcome from Mrs Fearon – Director of Progress and Attainment Year 7

It is my absolute pleasure to welcome you to Wildern School. You are joining not only Wildern school but also Team Year 7. We have a fantastic new community within our year group and I hope you are ready to take on the new challenges, grasp every opportunity that we are going to offer you and believe in yourself that you can succeed at anything in life.

This booklet will help to answer some of your questions and prepare you for the start of your journey into Year 7 at Wildern School. We have high expectations and standards here at Wildern, taking Pride, demonstrating Determination and Kindness in everything we do. Your current Year 6 teachers have assured us that you are capable of living up to these Wildern Attributes. Now is the time to reflect on your time at primary school as you have a fresh start here at Wildern. I have



no doubt that secondary school will offer you the opportunity to challenge yourselves, grow as individuals and a group whilst being able to achieve both inside and outside of the classroom. My door is always open to answer any questions, but I would also like to hear about your successes as often as possible.

I am going to leave you with a quote from an autobiography that I read many years ago, called the Running Man by Gilbert Burundi: "*it is easy to light a fire and difficult to extinguish it*". I hope that when you come to Wildern we can light the fire in you for learning and keep that burning for the next 5 years.



WHAT TO DO IF YOU ARE WORRIED



Your tutor

Your tutor is someone you will see every day when you join Wildern. If you have any questions or are ever worried about anything you can talk to them.

Making Friends

Everyone worries about making friends even if they look very confident. Growing up is a time when friendships can change. It is also an opportunity to make new friends as well as keep the friends you already have.

If you want to make some new friends you could try some of these:

- smile, be friendly and show an interest in other people
- invite someone to sit next to you
- join a club in school or outside of school it is easier to make friends if you're doing something with people who share common interests
- take things slowly friendships can take time to develop

TRANSITION LEADERS

On Induction day you will have some of our Transition Leaders with you. They are older students who have been selected to mentor our younger students.

"We are mentors who will help you to settle in at the beginning of the year." "We can be spotted by our badges so come and speak to us if you see us around."

They will help you during transition and are always there to support students throughout the school year. If you are ever feeling lonely you can find one of our transition leaders.



ANTI-BULLYING AMBASSADORS

Bullying is the repetitive, intentional hurting of one person or group by another person or group, where the relationship involves an imbalance of power. Bullying can be physical, verbal or psychological. It can happen face-to-face or online'.

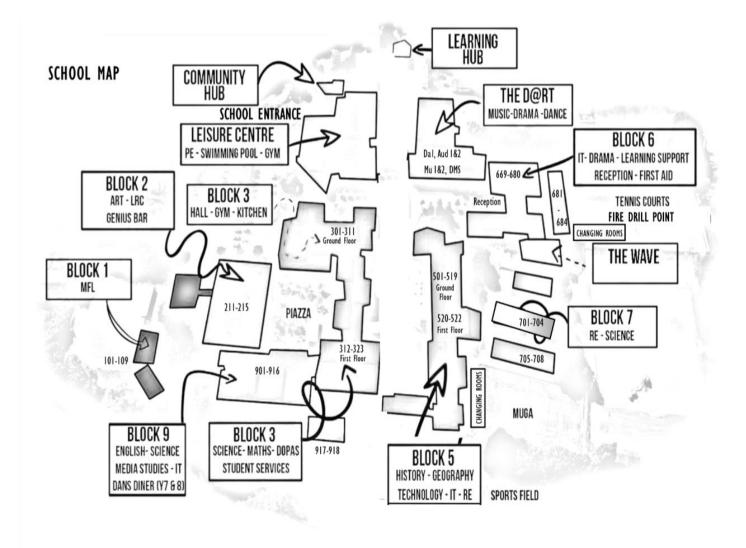
Our Anti Bullying Ambassadors are students who have undergone training from The Diana Award and are available for you to speak to. You will be able to see them leading Assemblies and encouraging you to get involved with their Anti Bullying initiatives. You can also read our Anti-Bullying Policy that was designed and written by our students!



FINDING YOUR WAY AROUND

It's normal to feel a little bit nervous about something new. You might also be feeling very excited. Remember, everyone will be feeling a similar way to you.

Here is a map of our school site Don't worry, there will be lots of people in school who will help you find your way around. Your teachers will understand that it might take you a little bit longer to find your classes at the start of the year.





ARRANGEMENTS FOR THE FIRST DAY OF TERM:

Please bring with you the equipment you will need to start your first day at school. (Over the page you will find information that guides you with this.) **You must be in your full school uniform!**

Meet on the tennis courts as you did on Induction Day at 8:30am. You will then be taken to the hall in your Tutor Groups. It is vital that as you enter the hall you are silent; *the Headteacher and Staff will be expecting this.*

During the first part of the morning you will spend some time getting to know each other again in your tutor groups and then you will start your induction timetable. You will be the only year group in school on the first day, which will help you to settle in and find your way around.



We are a Rights Respecting school; our older students will be more than willing to help you find your way around. There will be lots of Year 11 prefects, as well as our Transition Leaders on hand to help you settle in. All staff will also be about to assist you in any way, including helping you find your way around.



CHECKLIST FOR THE FIRST DAY

CHECKLIST	✓ TICK
Uniform (named) consisting of: Jumper Tie	
Skirt/trousers Shoes	
Bag (named) - strong and suitable	
Welcome Booklet	
Pencil Case (named) containing Pen	
Pencil	
Ruler Rubber	
Coloured pencils	
Sharpener Calculator	
Packed Lunch/Money	

Wildern School Calculator Recommendation

Prices approximate as	of March 2024
-----------------------	---------------

Casio fx-991CW - £34	Functions
	All scientific calculator functions
GASIO In-teacur	plus:
Streadsford Table Equation	Vectors
Inequality Complex BaseN CLASSWIZ	Equation solver
00 post. 107900	Solving Inequalities
service second incline colories minut	Solving quadratics
	Minimum point of quadratics
(And San Cent Tent (1) 13	Simultaneous equations
4 5 6 8 3	Separate 'x' button for easy input
	Calculations can be written as seen on the page

BICYCLES

Bicycles can be ridden to school but only if you have been issued with a permit, which can be obtained via the online form on the school website. If you do so we strongly advise you to wear a cycle helmet and use lights when dark. Bicycles must not be ridden on the school site. Please be considerate and respectful to our local community and ride safely to and from school. There are lots of parents and smaller Primary school children walking to school at the same time as you arriving and leaving the school site. Remember you are representing Wildern School at all times.





"Happiness will grow if you plant the seeds of love in the garden of hope with compassion and care." — Debasish Mridha

'Every Student Matters, Every Moment Counts'



TUTOR GROUPS


There are 10 tutor groups of approximately 30 students in Year 7. Each tutor group has a tutor who will stay with their Year 7 tutor group until they leave in Year 11.

Your tutor will meet with you at the start of every day during registration. They will be the first person you see every morning to make sure you start your day positively. They are there to support you socially and academically. If you are ever worried or stuck, your tutor will be the first person for you to go to for help.

In tutor time you will have a different activity to complete every day. This might include, organising and checking your planner, a reading activity, or having a discussion about topical issues in our community and wider world. Once a week you and your tutor group will go to an assembly in the Hall.

Your Director of Progress and Achievement (DOPA), will work with you right through your school career.

STUDENT SERVICES



Student Services are open 8.30am-4pm

This resource is there to support you with a range of issues and respond as required to situations which may occur during the course of the day.



In many instances Student Services is the initial contact prior to speaking to the Director of Progress and Achievement, who will continue to have overall responsibility for you and other students in your year group. The aim is to help parents and carers have a quicker more direct response to issues they may have until the end of Year 11.

COMMUNICATION BETWEEN HOME AND SCHOOL

Your student planner: This is an important way for you, your parents and your teachers to communicate. It contains important information about the school, holds your timetable and helps us write notes home and for your parents to write notes to us. It is very important that you bring it to school every day.

Progress and Performance: The school regularly monitors your progress and collates subject and attitude information up to three times a year. This is known as WAD (Wildern Assessment Data) and is sent home as a report.

Parents' Evenings: You and your parents will be invited to meet your Tutor during the Autumn Term to discuss how you are settling in and the progress being made. There will be another Parents' Evening later in the school year to review your progress with your subject teachers.



Insight: Go to the Insight Link <u>https://insight.wildern.org/Info.aspx</u> - this link can be bookmarked / saved as a favourite

Enter the username and password that you have been given. Yours will be different to the one your parents have.





"Quality means doing it right when no one is looking." — Henry Ford

'Every Student Matters, Every Moment Counts'



SCHOOL UNIFORM

This uniform list outlines what we require students to wear.

Uniform is incredibly important as it supports identity, helps us safeguard our students and is good quality, hardwearing and robust.

If you are unsure about any aspect of our school uniform please contact the school for clarification, we are happy to provide advice and guidance on what is acceptable for school and would rather have a conversation before things are bought!

Please remember that we have a large quantity of good quality pre-loved uniform that can be accessed through our school uniform sales, look out for these in the Wildern Weekly!

Jumper:

Bottle Green V Neck Jumper with the School Logo.

School jumpers should be brought to school every day. Hooded jumpers (Hoodies), hooded zip-up tracksuit tops or cardigans are not permitted in school at all. Any other type of jumper is not permitted. These will be confiscated and available for collection at the end of the school day.

Trousers:

Full length plain black trousers that are not rolled up. The trousers must be identifiable as trousers, with a fastening at the waistband for example a zip or button.

Leggings/jeggings/jeans/tracksuit bottoms must not be worn in any circumstance as uniform.

Skirt:

Tartan skirt in the Wildern colours available from Skoolkit. Skirts should not be rolled up at the waist and should be worn between mid thigh and the knee.

Shirts:

A plain white shirt must be worn and tucked in at all times. The shirt must have a top button that is done up at all times. The shirt can be short or long sleeved. Branded short sleeve shirts may still be worn with a school tie. (Branded shirts are no longer available to purchase from Skoolkit).

School Tie:

This is clip-on and available from Skoolkit or the school finance office. These must be worn at all times.

Socks/Tights:

Socks can be plain white, grey or black. Tights must be plain black. Socks must not be worn over the top of tights or trousers and must be worn below the knee.

Shorts:

You may wear black smart tailored shorts to school after Easter. They cannot be sports shorts.

Shoes:

- Completely black (including branding/laces/soles)
- Leather/faux leather
- Polishable
- No heels or boots
- Shoes should have a closed toe

Nails:

Nail extensions are not allowed due to health and safety.

Hair:

Students with long hair should always carry hairbands. Long hair should be tied back for all subjects where practical activities take place. This includes Science/Technology/Art/Drama/Dance and PE.

Jewellery:

Any items of jewellery brought into school are the sole responsibility of the student. We do not recommend that jewellery is brought into school as any items worn would need to be removed for practical activities for health and safety reasons.

Should students choose to wear jewellery the following is allowed:

- Plain stud earrings (no hoops or drop earrings due to health and safety)
- Rings may be worn
- Clear retainers must be worn in facial piercings (these must be removed for practical activities)
- Bracelets may be worn
- Necklaces may be worn but must not be visible

Coats:

Coats must not be worn instead of a school jumper.

Coats should be suitable for all weather conditions and be identifiable as a coat. Fleece hooded tops/ tracksuit tops/zip up hoodies/denim/leather jackets are not coats suitable for school. Coats that will help visibility in the dark would be advisable.

Hats/Gloves:

In cold weather, hats and gloves are advisable (not caps or bucket hats).

Extreme weather uniform adaptations:

In extreme weather conditions adaptations to the uniform will be made at the discretion of the school. This may include:

- Removal of school tie
- School jumpers can remain at home
- Summer hats may be worn
- Additional layers of clothing to be worn under uniform (base layers)

<u>PE KIT</u>

Compulsory PE Kit	Optional Extras
(These items must be worn for all PE & KS3 Dance* lessons)	(These items can be added to the compulsory kit for extra warmth/comfort)
Wildern PE Polo Shirt*	Wildern PE Tracksuit Top
Wildern PE Shorts*	Wildern PE Skort
Black sports leggings*	Wildern PE Rugby Shirt
Red Sports Socks/White Trainer Socks	Thermal Mid-layers (Skins, Base layers, Vests)
Appropriate Sports Trainers (Plimsolls, Vans, Converse are not acceptable footwear)	Studded Boots (For outdoor activities ONLY)
	Gumshield (Hockey & Rugby)
	Shinpads (Football, Hockey, Rugby)
	Hat & Gloves (For outdoor activities ONLY)

Specialist Activity PE Kit

OUTDOOR PE: Students are encouraged to bring a towel for all outdoor PE lessons.

SWIMMING: Dark coloured swimming shorts/one piece swimming costume and towel.

All students must have sports trainers, not fashion trainers.

Students attending co-curricular sporting and dance activities will be expected to meet the same kit standards as detailed above for all sessions.



PROHIBITED / BANNED ITEMS

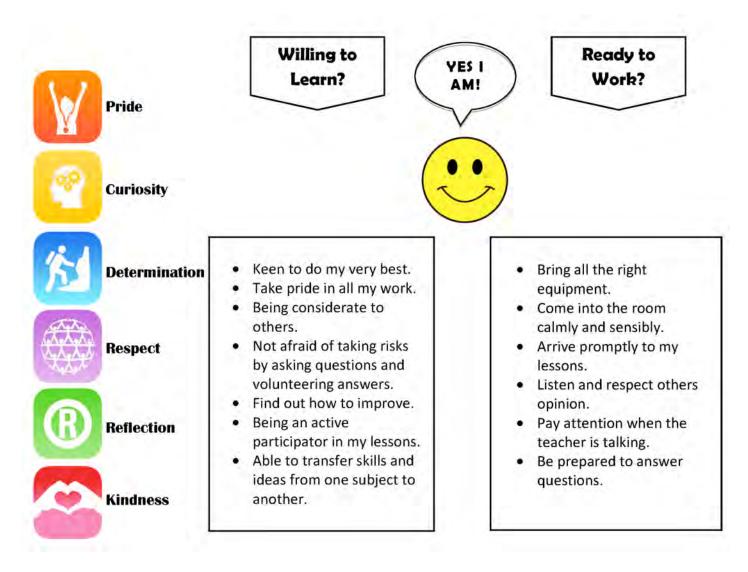
The following items are not allowed in school:

- Vapes or e-cigarettes
- Knives and other weapons
- Drugs (other than prescription medication that is kept with first aid by arrangement)
- Drug paraphernalia
- Aerosol sprays
- Tippex and solvents
- Chewing gum
- Canned Drinks, Energy Drinks, including Lucozade
- Cigarettes, tobacco and other smoking paraphernalia
- Students are also advised not to bring cash or valuable possessions into school, as we cannot accept responsibility for loss or damage.
- Mobile Phones, iPads, MP3 Player, headphones and airpods should not be visible. Such equipment, if brought into school, should be kept switched off and in the students' school bag. If such equipment is used without permission or it is seen around the school site during break times and lunch times, it will be confiscated and if a repeat offence, parents or carers will be required to collect the item from reception.

A WILDERN STUDENT

At Wildern Every Student Matters and Every Opportunity counts.

Success happens when we are all committed to doing the best we can to support each other. We have 6 attributes that we believe help all of our students to be successful in the classroom and beyond it: Pride, Curiosity, Determination, Respect, Reflection and Kindness





Rights and Respect (R&R): Wildern is a UNICEF accredited Rights Respecting School. Rights, respect and responsibility go hand in hand and this message is clearly demonstrated throughout all of school life.

BEHAVIOUR FOR LEARNING

At Wildern we expect all our students to behave in a way that contributes to great learning.


Our Expectations

- Wear your uniform neatly and with pride
- Walk quietly, with purpose and without stopping
- Respect our classrooms, corridors and spaces to put your rubbish in the bin
- Only eat and drink in designated areas
- Queue respectfully at break and lunch times and before your lessons
- Speak respectfully to staff and to each other
- Mobile phones are not allowed to be seen or heard during the school day
- Headphones should not be visible
- Use break times wisely to go to the toilet, get water and eat

Make sure you are ready for learning

Important equipment you will need every day:

Planner	Pencil
Exercise book for each lesson	Ruler
Blue or Black pen (and a spare!)	Eraser
Green pen	Sharpener



Mobile phones

Mobile phones are not allowed to be seen or heard during the school day (between 8.30am and 3pm).



Students are expected to put away all electrical devices and accessories (including headphones and air pods). If they are seen by any member of staff they will be confiscated and stored in the main office until the end of the school day and a negative Eref will be given.

If the opportunity arises under the guidance of staff, your phone can be used and you will be permitted to take them out during the lesson.

BEHAVIOUR FOR LEARNING

Rewards	Sanctions
Positive (Gold/Green) Erefs are awarded for excellent work and contribution to the school.	You can also receive negative Erefs (Amber/Red/Purple) should you act in a manner not expected by the school, the Eref will always be followed up with a sanction.
Your overall Eref points total will be added up throughout the year and gives you an opportunity to win awards.	Students are given warnings prior to a sanction happening. This is your chance to recognise your mistake and strive to change the behaviour.
Praise postcards sent to you by your teacher,	Detentions:
tutor or DOPA.	Detentions can be set by any member of staff. The length and time of the detention will be determined by the incident. Failure to attend a detention will result in an escalation of the sanction.
	If you are late to school without a valid reason you will be placed in a Lates Detention.
Celebrations during assemblies will happen	Phone call home. Parent meeting.
throughout the year	As a school we believe that working in partnership brings about positive change.
Awards Evenings	Serious incidents around school are dealt with on a case by case basis, and could result in an internal suspension, external suspension or
100% Attendance Rewards	permanent suspension.


How to respond to a warning

Helpful ways to respond to a warning

- Be silent and continue to learn
- Say, "Okay" or "I'm sorry" then continue with your work

Own your mistake

When we make a mistake or bad choice, we should admit our mistake, move forwards and strive to be better.




THE SCHOOL DAY: Every Day Matters, Every Lesson Counts

The school day begins at **8.30am** and is divided into 5 teaching periods of 60 minutes with registration and tutor time in the morning.

It is very important that you are in your tutor room on time.

The day is divided up like this:

08.25am Arrive	at School – bell rings to tell you to go to tutor
08.30 - 09.00	Tutor or Assembly
09.00 - 10.00	Lesson 1
10.00 - 11.00	Lesson 2
11.00 - 11.30	Break
11.30 - 12.30	Lesson 3
12.30 - 1.30	Lesson 4
1.30 - 2.00	Lunch
2.00 - 3.00	Lesson 5
3.00pm End of	School Day for all Students



The LRC (Learning Resource Centre) is open before and after school each day and we provide an extensive range of clubs and activities for all students to attend. You can find more information in this pack.

BREAK AND LUNCHTIME ARRANGEMENTS:

The school provides an extensive range of food, which is sold in several locations around the school. You can buy a range of hot and cold food. All students must eat in the set areas.

As we have a large school and there are over 1,800 students and staff walking around during the break times, it is very important that you walk at all times. Sports and running games can take place on the allocated area for each year group, Year 7 & 8 - courts, Year 9 & 10 - Astro and Year 11- MUGA, which are open every break and lunch time.





During breaks there will be people to support you and guide you. These will be prefects and school staff. School staff will be in green visibility jackets. If you require any help please see one of them straight away.



THE TIMETABLE

A timetable helps you know where you should be and when.

The school week consists of 25 lessons. Each one is an hour in length. The timetable will run over two weeks and will tell you your lessons for those two weeks. You will notice that not all lessons are the same in both weeks, so read it carefully.

For each lesson the timetable tells you the subject you will study, the room you will be in and the teacher you will have.

This is what a timetable looks like. (This is only an example.)

	1Mon	lTue	lWed	1Tbu	lFri	
Reg	Tg MEB 507	Tg MEB 507	El MEB 507	El MEB 507	Tg MEB 107	Teacher
1	Ma AIN 682	Pe DCM	Hi ELE 516	Sp VSS 672	Pe DCM	
2	En PAL 109	Mu JOR Digital	Ma AIN 682	Sc MRB 917	Hi ELE 516	Subject
3	Ge KTM 708	Ma AIN 682	En PAL 109	Ma AIN 682	Fd NLM 513	
4	Dr KSH AU1	Sc MRB 917	Re RKB 706	En PAL 109	En PAL 104	Room
5	Sp VSS 672	Ar LMG 215	Pe DCM	It MDK 521	Ma AIN 682	
6						

	2Mon	2Tue	2Wed	2Thu	2Fri
Reg	Tg	Tg	El	El	Tg
	MEB 507	MEB 507	MEB 507	MEB 507	MEB 507
1	En	En	Hi	Ge	It
	PAL 109	PAL 109	KRD 517	KTM 708	MDK 211
2	Sp	Ma	Da	Dr	En
	VSS 672	AIN 682	LHG DA 1	KSH AU1	LVA Library
3	Mu	Ar	Pe	El	Sc
	JOR MU1	LMG 215	DCM	MEB 507	MRB 917
4	Sc	Re	Ge	Sp	Pe
	MRB 917	RAB 501	KTM 708	VSS 672	DCM
5	Ma	De	Sc	En	Ma
	AIN 682	AMO 510	MRB 917	LVA 109	SJM 322
6					

MDK: Mr M D Knight
MEB: Miss M Buckle
MRB: Miss M R Barton
NLM: Miss NL Meffen
PAL: Ms P A Langford
RAB: Mrs RA Burton

SELF-STUDY

Self-study is set frequently with a weekly or fortnightly deadline. In Year 7 and 8 tasks set should take up to 30 minutes to complete per subject area.

Here are some examples of potential self-study tasks at KS3:

- Google Quiz
- Vocabulary Learning
- Extended Reading with Comprehension Questions
- Kahoot
- Quizlet
- Practice papers (Self Marking)

Self-study tasks are designed to extend your learning beyond the classroom, encourage independent learning and develop the Wildern Attributes. (Determination, Curiosity, Pride, Reflection, Respect and Kindness.) You will be expected to complete self-study tasks and meet deadlines.

Subjects will be introduced throughout the year of Year 7 to ensure you don't feel overwhelmed and have time to adjust to independent study.

September	English, Maths, ICT, Science and MFL vocabulary
December	MFL, Art, Music, Dance and Drama
February	History, Geography, RE and Technology

All Self-study tasks will be recorded in your planner but you may also have additional information on Google Classroom. You will be taught how to find the tasks on Google Classroom. If you do not have access to a computer at home you can book and use computers in the LRC where paper will be provided if you need to print.



"We often miss opportunity because it's dressed in overalls and looks like work" — Thomas A. Edison

'Every Student Matters, Every Moment Counts'



WILDERN HOUSE CHAMPIONSHIP



The Wildern House Championship is a whole school competition that runs all year from the first day of term in September all the way through to July. The Championship is spread across all year groups, with 2-3 tutor groups from each year per house. Students stay with their house for the duration of their time at Wildern.

The House Championship is designed to allow all students of all abilities, aptitude and talent to participate in events across the year. Every member of the school is part of a house, including staff (except Headteacher and House Championship Coordinator), which aims to build a community spirit with opportunity for all to participate individually and part of a team. Every house has two house captains who are role models and leaders amongst their peers to help support and run house events. House events are run as stand alone events, as well as within lessons across all subjects and as part of all the school charity events.

There are currently 6 houses in total. Year 7 will have 5 houses.

ALBA	BEDFORD	DRISCOLL	JUBILEE	PAXTON	SOVEREIGN
(Orange)	(Green)	(Yellow)	(Purple)	(Blue)	(Red)

Points

Points are earned through student attendance, Erefs and points from House events. The house with the most points at the end of the year wins the House Championship trophy and gets to enjoy a celebration lunch.

Eref colour	Points
GOLD	4
GREEN	2
AMBER	-1
RED	-2
PURPLE	-4

Half Termly Attendance	Points
100% Term	4
100% Year	10 (Bonus)

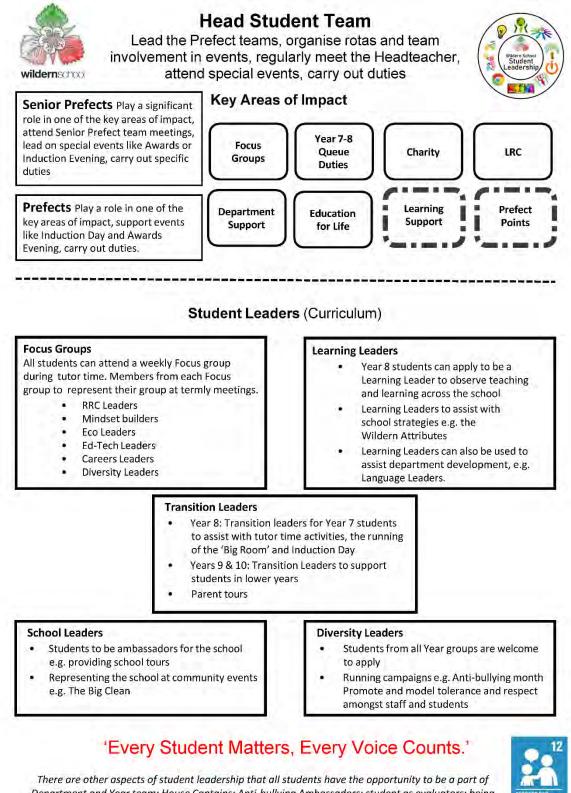
Calendar Event Points
Bronze: 100, 70, 50, 30, 20, 10
Silver: 200, 140, 100, 60, 40, 20
Gold: 400, 280, 200, 120, 80, 40

"September marks a new beginning of the Championship, so get involved, and good luck!!" Mrs Poyner

STUDENT LEADERSHIP

At Wildern we feel that all students should have a chance to have a say about their school environment and most importantly the learning in the lesson. Student voice is very important to us at Wildern. There are lots of ways for you to get involved in our community and have your say about what happens in our school.

Here are some of the ways you can become involved in Student Leadership at Wildern.



Department and Year team; House Captains; Anti-bullying Ambassadors; student as evaluators; being tour guides to visitors; getting involved in school events such as the Big Clean; being on interview panels.



WILDERN COLOURS

Wildern colours is an opportunity for students to be recognised for their hard work and determination in both PE and Creative Media.

Half colours will be awarded to those students who have made a commitment to these areas over two years. Full colours will be achieved after 4 years.

A celebration event will be hosted at the end of each year where these badges (half colours) and tie (full colours) will be awarded.



For more information on how these can be obtained students should see their Creative and Media and/or PE teacher.









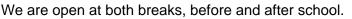


LEARNING RESOURCE CENTRE (LRC)



What goes on in the LRC?

The LRC is a great place for you to take out a book, complete homework, work on group projects and read. The LRC is a quiet and enjoyable place to spend your time.



There are several computers in the LRC and everyone has access to these.

We have many quizzes and competitions that earn positive Erefs and house points, throughout the year; these include, Haunting Hooks, Book in a Bauble, Choose Your Own Adventure, Beautiful Book Reviews and many more.



We have a reading Challenge called Millionaire Readers, you will be told all about this, and given your record chart, in your 1st Library Lesson.



Mrs Searle, LRC Manager Student Librarian Team, led by Year 11 Prefect Librarians





ACTIVITIES



School Trips

At Wildern, we believe that students gain valuable learning experiences, from going on cultural visits overseas to visiting local points of interest and participating in local community projects.

We believe that educational visits and out-of-school teaching can bring learning to life by deepening our young people's understanding of the environment, history and culture and improving their personal development. Therefore, we are always seeking to bring the world into the classroom and take our students beyond it.

The school offers an outstanding range of opportunities for students to extend their interests outside the classroom.

You can find out more about the planned trips we have for the next academic year in the School Trips area of the Wildern School website.

Clubs:

We are very proud of all of the clubs we have on offer at Wildern. Joining a school club is a great way to meet new people, learn new skills and represent our school. You will be able to find out more about all of our extra-curricular clubs and activities through your tutors when you start in September.

Below is an example of some of the activities that will be available



PEOPLE YOU WILL SEE



Mrs C Oakley Headteacher

Deputy Headteachers



Mr M Chance



Mrs N Cowan



Mrs M Wade



Mrs S Wheeler



Mr M Knight



Miss H Jones



Mrs A Warner



Mrs R Thornton



Mrs K Thomas

Assistant Headteachers

YOU MIGHT ALSO SEE



Mrs E Fearon DOPA



Mrs R Parsons First Aid



Mrs J Buckley First Aid



Mrs J Evans Reception



Mrs D Clark Reception



Charities supported by Wildern School

We take pride in our community. Across the year we raise money for a number of International, National and Local charities, building on our responsibilities as a Rights Respecting School.





Local Charities

- Basics Food Bank Appeal
- Wessex Cancer Trust
- Southampton City Mission



International Charities

- Save the Children
- Sports Relief
- Unicef Soccer Aid







National Charities

- Rotary Shoe box Appeal
- Cancer Research

Wildern School

Wildern Lane, Hedge End, Southampton S030 4EJ

Telephone: 01489 783473 website: www.wildern.org email: wildern@wildern.org





